

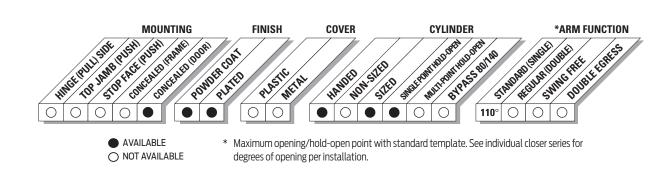
The 3130SE SENTRONIC[®] is a concealed in the door, closer/ holder designed to provide single point hold-open for fire and smoke barrier doors. Door is held open until current interruption releases the holding mechanism and the door closes. Single lever (track) arm closer is specifically designed for interior doors.

Certifications	Grade 1 - ANSI A156.15, UL/for metal smoke barrier or labeled door, ADA, Life Safety Code, NFPA 101, 100 Hour Salt Spray, Meets BAA - Buy American Act		
Body Construction	 Cast Iron Body Full Complement Bearing 1-1/8" Diameter Piston 9/16" Diameter Double Heat Treated Pinion Journal 		
Fluid	All Weather Fluid		
Handing	Handed		
Size	Size 3 or 4, non-adjustable		
Warranty	2 years		

Special

Templates

Fasteners	Wood and machine screw pack		
Mounting	Concealed (in door) for interior smoke barrier and labeled doors		
Arms	Standard, handed arm and non-handed track		
Finishes/Colors/ Powder Coat	 Aluminum (689) Statuary Bronze (690) Light Bronze (691) Black (693) Dark Bronze (695) Brass (696) Custom colors optional 		
	 Optional SRI primer - powder coat only Optional plated finishes 		



Customized installation templates or products may be available to solve unusual applications.

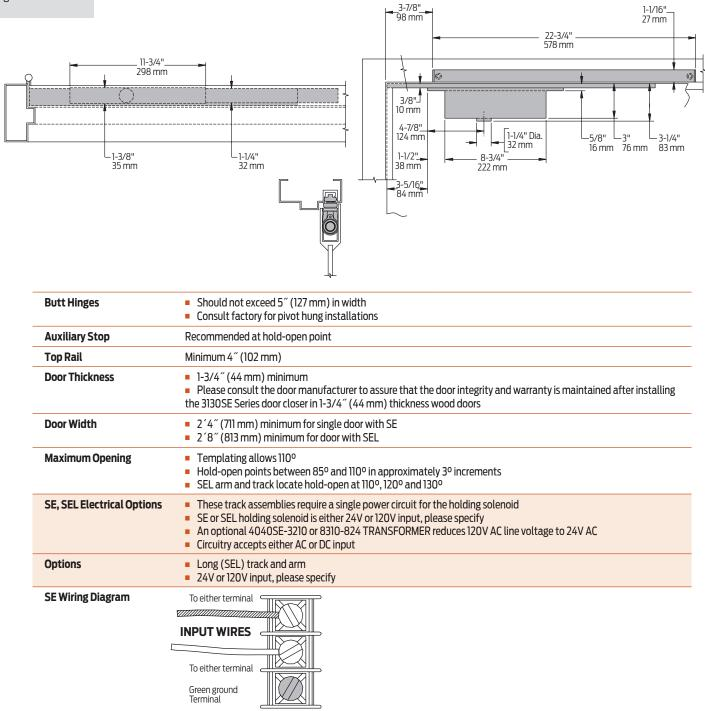
Contact LCN Product Support for assistance.



3130SE Series

Mounting details

Concealed Mounting



For interior smoke barrier and labeled fire doors

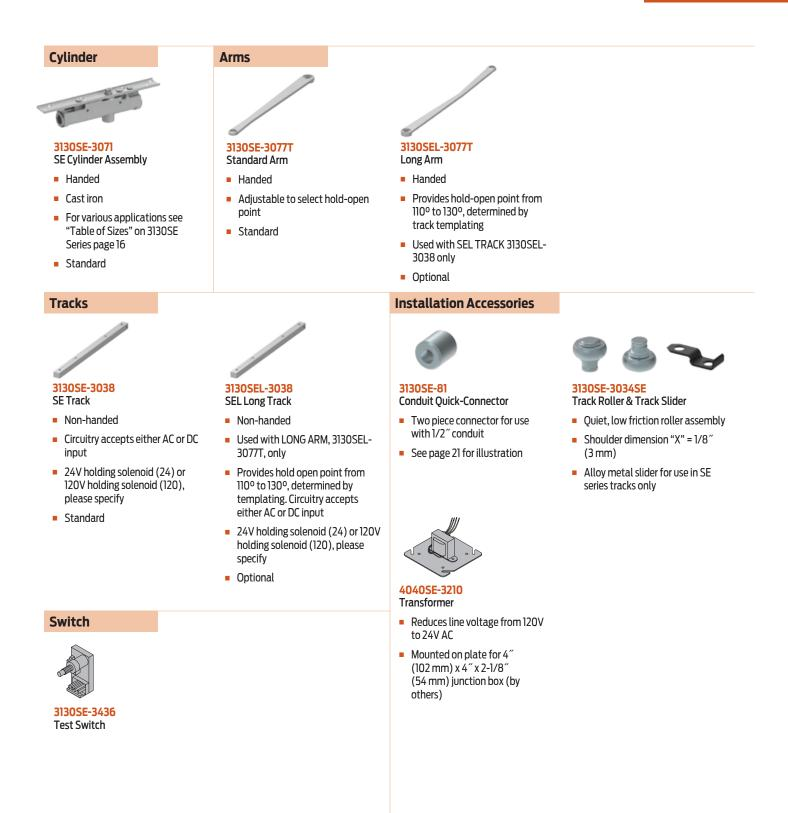
Functions as full rack and pinion door closer when hold-open is not engaged or current is interrupted

Interfaces with fire alarm system



3130SE Series

Accessories





3130SE Series

Ordering Information How

How-to-order 3130SE Series closers

Select cylinder size 3133SE 3134SE

Select hand

□ RH □ LH

Voltage

□ 24V AC/DC □ 120V AC/DC

Specify finish

Closer options

Arm

□ Long Arm* (LONG) * use with SEL track only

Finishes

□ Custom Powder Coat (RAL)_____ □ Plated Finish, US_____ Installation accessories Transformer, 4040SE-3210

Screw pack TORX Machine Screw (TORX)

Special template

□ST-____

Table of sizes

- Select closer based on width of door
- Sized 3130SE series cylinders available in size 3 or 4
- Closing power of all 3130SE Series closers is not adjustable

Interior	Interior door width			
28″ 711mm	34″ 864mm	38″ 965mm	48 ″ 1219mm	
3133SE 3134SE		size 3	size 4	
	i nimum door wid	lth		
Indicates recommended range of door width for closer size.				E, minimum door width 28 ″ (711mm) EL, minimum door width 32 ″ (813mm)

Closer will be shipped with:

- Standard arm
- Track roller and slider
- Standard track
- Wood & machine screw pack unless options listed below are selected.

LCN®